

COVID-19 Vaccine Roll-out

19 July 2022

Total vaccine doses

Australia's COVID-19 Vaccine Roadmap

Data as at: 18 Jul 2022

20,140,005

people have had at least one dose

>95%

of people over the age of 16 have had at least one dose

19,800,422

people are fully vaccinated

>95%

of people over the age of 16 are fully vaccinated



14,004,950

people over the age of 16 who have received three or more doses

*Administration state breakdown indicates state in which a vaccine was administered



61,359,477 total vaccine doses administered nationally as at 18 July

+103,544 recorded in the last 24 hours

NSW 19,052,634 (+36,069 daily increase)

VIC 16,057,573 (+24,150 daily increase) QLD 11,624,358 (+20,673 daily increase)

WA 6,736,189 (+9,728 daily increase)

TAS 1,395,392 (+2,342 daily increase)

SA 4,282,335 (+7,349 daily increase)

ACT 1,610,228 (+2,731 daily increase)

NT 600,768 (+502 daily increase)

^{**}Overall dose count includes instances of more than three doses per person in a small number of cases.

Booster Vaccinations

Australia's COVID-19 **Vaccine Roadmap**

Data as at:

18 Jul 2022

229,726

Indigenous people who have received three or more doses

54.3%

of eligible population (422,773)

167,113

Aged Care Residents who have received three or more doses##

95.3%

of eligible population (175,416)

195,324

22,338

NDIS participants

NDIS residents

who have received three or more doses#

75.4%

of eligible population (259,000)

90.0%

of eligible population (24,000)

14,004,950

total people who have

received three or more doses

+9,358 daily increase

70_9% of eligible population (19,747,980)

	Number of People	Daily Increase	% of Eligible	
NSW	4,280,556	3,626	68.6%	
VIC	3,727,846	1,974	73.2%	
QLD	2,431,458	2,003	63.9%	
WA	1,711,109	625	82.8%	
SA	1,004,903	700	74.6%	
TAS	320,365	195	73.5%	
ACT	275,977	131	79.4%	
NT	131,977	33	78.3%	

*People may belong to multiple groups and could be represented in the above breakdowns multiple times. # NDIS participants data as at 12 July 2022. ## Aged Care Residents data as at 18 July 2022.

120.759 residing in other territories or with missing residential information

Source: Australian Immunisation Register

doses administered to persons

Fourth Doses

Data as at: 18 Jul 2022

Australia's COVID-19
Vaccine Roadmap



98,372

Aged Care Residents who have received four or more doses#

76.1%

of eligible population (129,274)



3,218,189 +88,539

28.1%

2,415,578

63.0%

total people (16+) who have received four doses

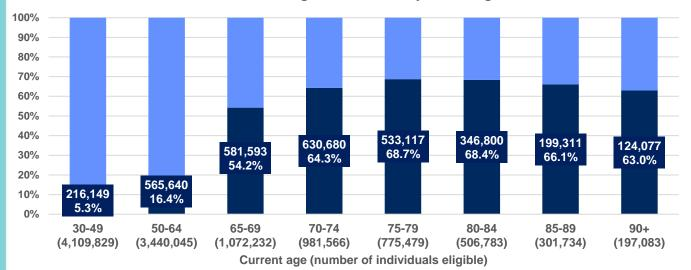
daily increase (16+)

of eligible 30+ population (11,384,751)

total people (65+) who have received four doses

of eligible 65+ population (3,834,877)

% Individuals eligible vaccinated by current age



	Number of People 16+	Daily Increase	
ACT	61,813	1,822	
NSW	1,035,268	30,014	
NT	13,632	392	
QLD	628,502	17,505	
SA	261,405	6,537	
TAS	88,521	2,078	
VIC	788,330	21,240	
WA	325,113	8,569	

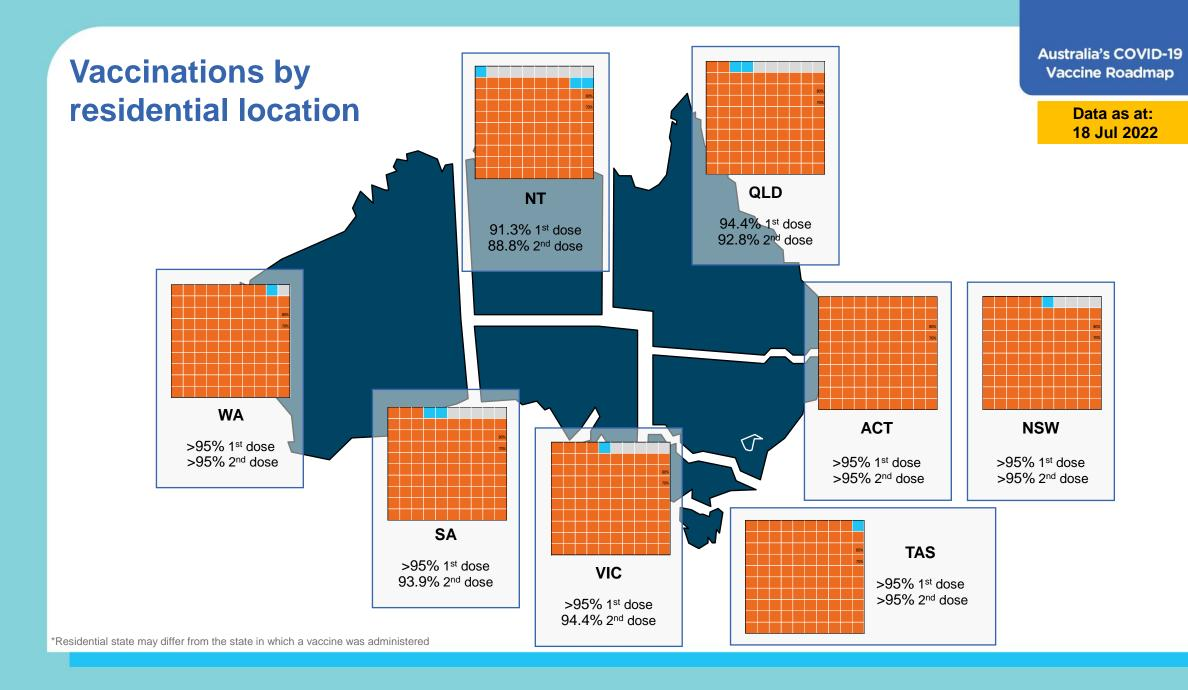
■ Dose 4 % Eligible Vaccinated

■ Dose 4 % Eligible Not Vaccinated

15,605

doses administered to persons residing in other territories or with missing residential information

*People become eligible for a fourth dose three months after their third dose. Individuals may belong to multiple groups and could be represented in the above multiple times. #Aged Care Residents data as at 17 July 2022.



Data as at:

18 Jul 2022

Commonwealth and Jurisdiction vaccine doses administered



21,413,479

doses administered by state and territory facilities

+ 10,858

recorded in the last 24 hours



39,945,998

doses administered by commonwealth facilities

+ 92,686

recorded in the last 24 hours

38,623,419 total vaccine doses administered in primary care settings

1,322,579 total vaccine doses administered in aged care and disability settings



61,359,477 total vaccine doses administered nationally as at 18 July

+ 103,544 recorded in the last 24 hours

NSW	Jurisdictions	Commonwealth		
Cumulative	5,167,085	13,885,549		
Daily increase	3,933	32,136		

VIC	Jurisdictions	Commonwealth	
Cumulative	6,152,824	9,904,749	
Daily increase	1,709	22,441	

QLD	Jurisdictions	Commonwealth	
Cumulative	3,871,579	7,752,779	
Daily increase	809	19,864	

WA	Jurisdictions	Commonwealth	
Cumulative	2,556,580	4,179,609	
Daily increase	1,816	7,912	

TAS	Jurisdictions	Commonwealth		
Cumulative	635,677 759,715			
Daily increase	425	1,917		

SA	Jurisdictions	Commonwealth	
Cumulative	1,864,964	2,417,371	
Daily increase	1,326	6,023	

ACT	Jurisdictions	Commonwealth
Cumulative	816,915	793,313
Daily increase	696	2,035

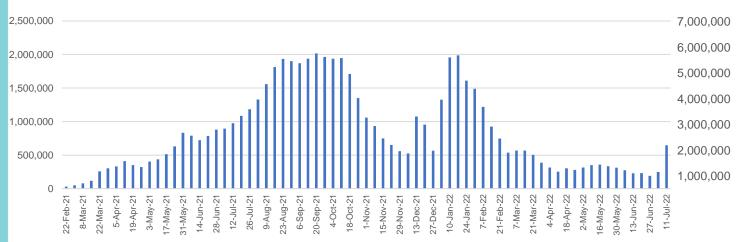
NT	Jurisdictions	Commonwealth		
Cumulative	347,855	252,913		
Daily increa	ase 144	358		

Vaccine milestone charts

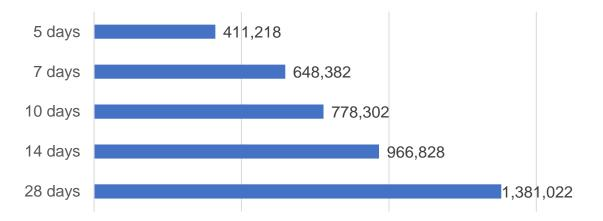
Data as at: 18 Jul 2022

Australia's COVID-19
Vaccine Roadmap



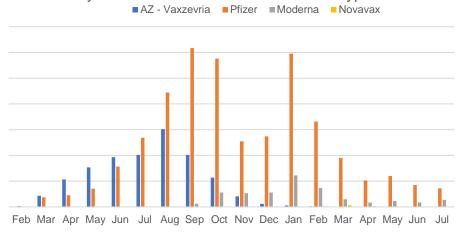


Doses Reported

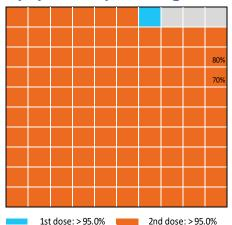


*Sourced from the Australian Immunisation Register.

Doses by administration month and vaccine type



Eligible population percentage coverage



*Each square represents 1% of the national population. Squares are filled as milestones are achieved.

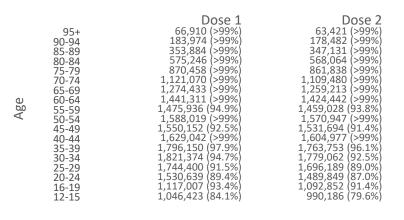
Doses by age and sex

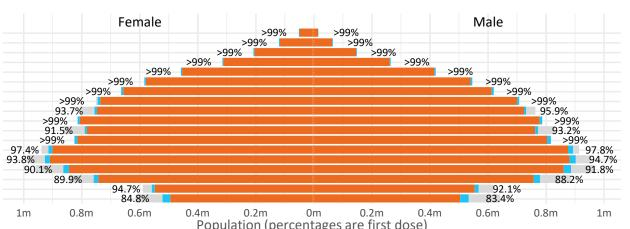
First and second doses by age and sex

	16+	50+	12-15	5-11
Dose 1	97.67% (20,140,005 doses / 20,619,959 people)	>99% (8,951,241 doses / 8,749,703 people)		52.29% (1,190,439 doses / 2,276,638 people)
Dose 2	96.03% (19,800,422 doses / 20,619,959 people)	>99% (8,842,046 doses / 8,749,703 people)		40.30% (917,408 doses / 2,276,638 people)

Australia's COVID-19
Vaccine Roadmap

Data as at: 18 Jul 2022





Dose 1 Dose 2 Population

						1 opalation	(percentages are i	1136 4036/	
	AUS	ACT	NSW	NT	QLD	SA	TAS	VIC	WA
16 and over - dose 1	20,140,005	353,911	6,352,303	173,970	3,881,172	1,381,434	446,549	5,182,322	2,103,812
16 and over - dose 2	19,800,422	348,119	6,252,670	169,279	3,817,165	1,352,032	437,549	5,102,909	2,072,491
16 and over - population	20,619,959*	344,037	6,565,651	190,571	4,112,707	1,440,400	440,172	5,407,574	2,114,978
16 and over % with dose 1	. 97.67%	>99%	96.75%	91.29%	94.37%	95.91%	>99%	95.83%	>99%
16 and over % with dose 2	96.03%	>99%	95.23%	88.83%	92.81%	93.87%	>99%	94.37%	97.99%
5 to 11 - dose 1	1,190,439	31,731	356,510	13,088	205,984	83,446	28,389	324,043	139,778
5 to 11 - dose 2	917,408	27,640	282,190	8,837	152,376	64,744	23,335	249,755	103,912
5 to 11 - population	2,276,638	39,789	716,460	24,750	478,731	148,816	45,033	578,499	244,154
5 to 11 % with dose 1	52.29%	79.75%	49.76%	52.88%	43.03%	56.07%	63.04%	56.01%	57.25%
5 to 11 % with dose 2	40.30%	69.47%	39.39%	35.71%	31.83%	43.51%	51.82%	43.17%	42.56%
12 to 15 - dose 1	1,046,423	20,131	322,028	10,691	204,959	68,035	22,764	273,432	115,281
12 to 15 - dose 2	990,186	19,578	307,713	9,620	191,296	64,285	21,653	261,468	106,685
12 to 15 - population	1,243,990	19,693	390,330	13,060	270,146	82,747	26,308	308,611	132,869
12 to 15 % with dose 1	84.12%	>99%	82.50%	81.86%	75.87%	82.22%	86.53%	88.60%	86.76%
12 to 15 % with dose 2	79.60%	>99%	78.83%	73.66%	70.81%	77.69%	82.31%	84.72%	80.29%

^{*}National population will not equal sum of listed jurisdictions due to a small number of people counted in national population residing in some 'other' territories. Sum of state doses will not add to national total as some records are unable to be geocoded to a State or Territory.

*National population residing in some 'other' territories. Sum of state doses will not add to national total as some records are unable to be geocoded to a State or Territory.

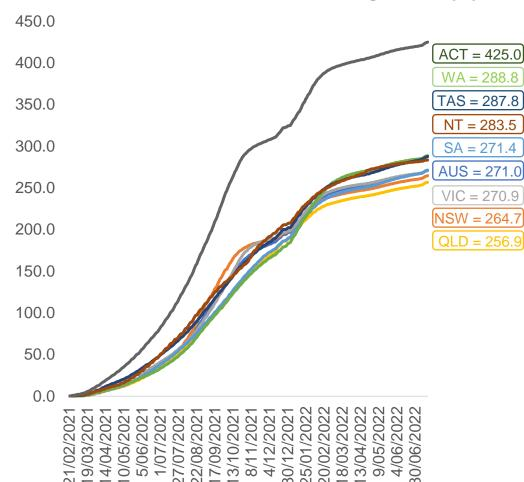
*Doses sourced from Australian Immunisation Register, population from ABS ERP June 2020

Vaccinations by location

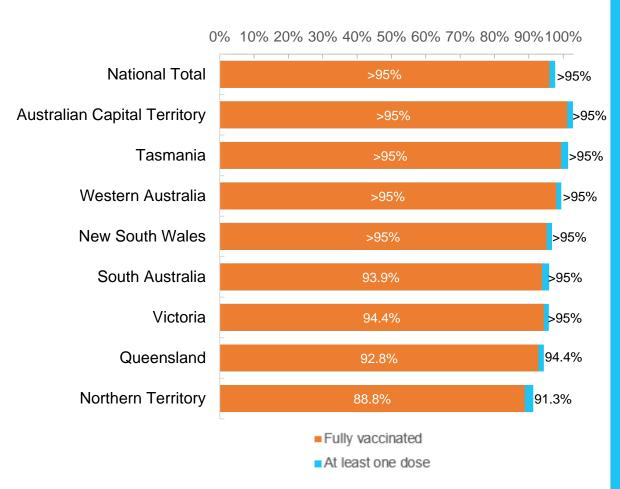
Data as at: 18 Jul 2022

Australia's COVID-19
Vaccine Roadmap

Cumulative total doses administered vs eligible state populations*



First and Second Doses by residential location



^{*}Not an indication of percentage vaccinated, numbers will exceed 100 due to multiple doses required per person of the population. All doses are included for those aged 12 and above, and are based on vaccination provider location.

Aboriginal and Torres Strait Islander peoples Number of people vaccinated

Data as at: 12 Jul 2022 Updated weekly Australia's COVID-19
Vaccine Roadmap



444,318

people over the age of 16 have had at least one dose

85.0%

of people over the age of 16 have had at least one dose



426,102

people over the age of 16 are fully vaccinated

81.5%

of people over the age of 16 are fully vaccinated



People aged 12 – 15 years

47,760 41,838

67.6% **59.3**%

At least one dose

Fully vaccinated

178 Aboriginal community controlled health services (ACCHS)

0[#] 50 27 44 12 3 21 21

ACT NSW NT QLD SA TAS VIC WA

Medicare Address State ^{##}	Individuals Dose 1	Individuals Dose 1 %	Individuals Dose 2	Individuals Dose 2 %
Australian Capital Territory	4,800	91.8%	4,681	89.6%
New South Wales	136,312	87.3%	133,265	85.4%
Northern Territory	41,316	89.8%	39,372	85.5%
Queensland	116,837	81.9%	111,512	78.1%
South Australia	20,128	80.7%	18,761	75.2%
Tasmania	13,904	88.9%	13,505	86.3%
Victoria	35,751	90.5%	34,958	88.5%
Western Australia	53,748	86.8%	50,161	81.0%
Unknown/Other Territories	21,522	70.5%	19,887	65.2%
Totals	444,318	85.0%	426,102	81.5%

^{*}Identifying as Aboriginal and Torres Strait Islander is optional and the estimated population may be under reported.

^{**}Includes all Aboriginal and Torres Strait Islander peoples who have received a vaccination, not limited to those administered in an ACCHS setting

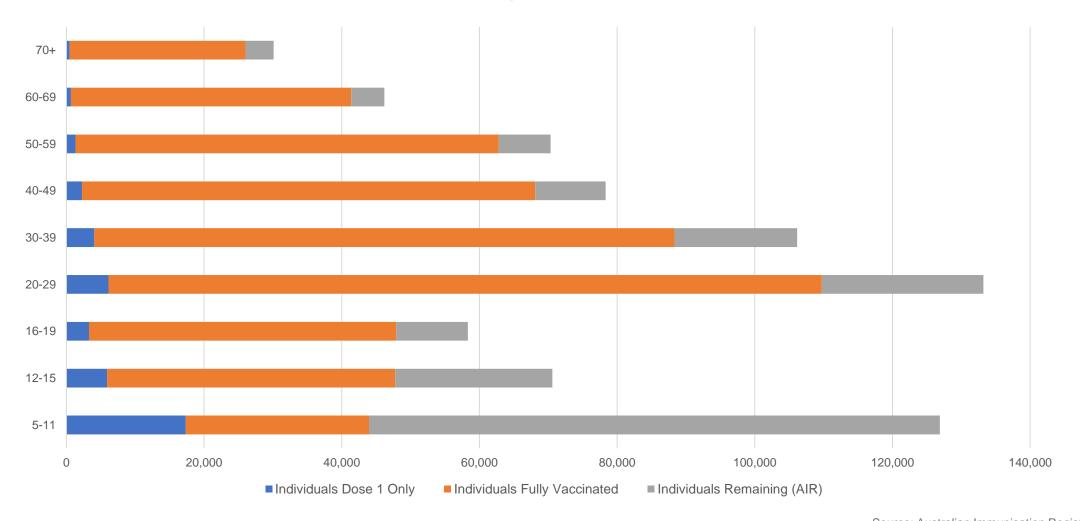
[#]ACCHS in the ACT are currently operating as a Commonwealth Vaccine Clinics so not included to avoid double counting

^{##}The above table includes all identified Aboriginal and Torres Strait Islander people who are aged 16 and above by their state of residence.

Aboriginal and Torres Strait Islander peoples Number of people vaccinated by age

Data as at: 12 Jul 2022 Updated weekly

Australia's COVID-19
Vaccine Roadmap



Commonwealth primary care

Data as at: 18 Jul 2022

Australia's COVID-19
Vaccine Roadmap



Primary care vaccine administration sites

5,694 123 178 3,617GPs CVCs ACCHS Pharmacies



38,623,419 total vaccine doses administered primary care settings as at 18 July

+ 92,373 recorded in the last 24 hours

Primary care vaccinations by provider type

	Doses administered Daily increase 7 day increas					
General Practice* includes other Commonwealth	30,605,375	47,350	290,731			
Pharmacy	8,018,044	45,023	283,627			

NSW 13,311,892 (+32,153 daily increase)

TAS738,955
(+1,999 daily increase)

VIC 9,571,955 (+22,386 daily increase)

SA 2,335,918 (+6,057 daily increase) QLD 7,464,376 (+19,386 daily increase)

ACT 615,278 (+1,983 daily increase) **WA 4,037,987**(+7,861 daily increase)

NT 226,284 (+308 daily increase)

320,774

doses administered to persons residing in other territories or with missing residential information

*General practice includes Commonwealth Vaccination Clinics, Aboriginal Community Health Centres, Royal Flying Doctor Service and other Commonwealth vaccination facilities

Commonwealth aged care and disability doses administered

Australia's COVID-19 Vaccine Roadmap

Data as at: 18 Jul 2022



1,322,579 (+ 313 last 24 hours)

Total vaccine doses administered in aged care and disability facilities as at 18 July

Number of doses administered as part of the Commonwealth aged and disability care rollout

NSW 572,969 (<10 daily increase)

VIC 248,246 (+28 daily increase) QLD 210,751 (+166 daily increase) WA 113,001 (+16 daily increase)

TAS 23,735 (<10 daily increase)

SA 86,573 (<10 daily increase)

ACT 17,970 (<10 daily increase)

NT 7,697 (<10 daily increase)

41,637

doses administered to persons residing in other territories or with missing residential information

^{*}Sourced from the Australian Immunisation Register. Includes all persons vaccinated at participating residential aged care, disability and related industry settings.

^{**}State level breakdown indicates the residential location and may not align to the state in which the vaccination occurred.

National Disability Insurance Scheme (NDIS) reported vaccinations

Data as at: 14 July 2022 Updated weekly Australia's COVID-19
Vaccine Roadmap



264,676

NDIS participants over the age of 16 have had at least one dose

86.9%

of people over the age of 16 have had at least one dose

260,000



NDIS participants over the age of 16 are fully vaccinated

85.4%

of people over the age of 16 are fully vaccinated

People aged 12 – 15 years

4 COVID-10 VACCINE

44,542

75.8%

At least one dose

41,957 71.4%

Fully vaccinated

NDIS participant vaccinations

	People aged 16+ with at least one dose	People aged 16+ fully vaccinated	% People aged 16+ with at least one dose	% People aged 16+ fully vaccinated
ACT	4,971	4,909	89.0%	87.9%
NSW	80,935	79,680	87.5%	86.1%
NT	2,295	2,226	77.6%	75.3%
QLD	52,594	51,599	85.1%	83.5%
SA	21,694	21,201	84.6%	82.7%
TAS	6,619	6,467	87.2%	85.2%
VIC	70,267	69,110	88.1%	86.6%
WA	25,301	24,808	88.2%	86.5%
National	264,676	260,000	86.9%	85.4%

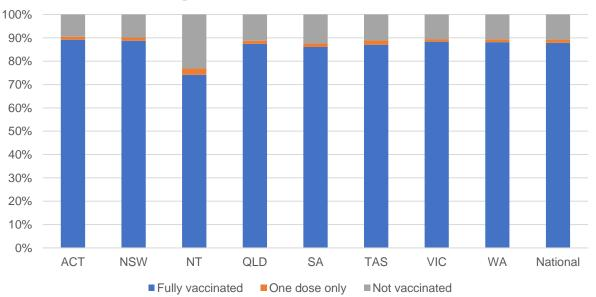
Source: Linkage between National Disability Insurance Agency data and the Australian Immunisation Register. Total NDIS participant numbers as at 30 June. Australian Immunisation Register data as at 13 July. Includes all participants regardless of residence type.

National Disability Insurance Scheme (NDIS) reported vaccinations

Data as at: 14 July 2022 Updated weekly Australia's COVID-19
Vaccine Roadmap

NATIONAL	Total people with at least one dose	People fully vaccinated	Total number of individuals in cohort	% People with at least one dose	% People fully vaccinated
NDIS participants living in disability accommodation	21,273	20,955	23,858	89.2%	87.8%

NDIS participants in disability and aged care accommodation



Source: Linkage between National Disability Insurance Agency data and the Australian Immunisation Register. Includes participants residing in disability accommodation only.

Source: Total NDIS participant numbers as at 30 June. Participant data as at 12 July. Australian Immunisation Register data as at 13 July. Worker data as at 14 July.

NDIS workforce vaccinations

	NDIS workers with at least one dose	NDIS workers fully vaccinated	% NDIS workers with at least one dose	% NDIS workers fully vaccinated
NSW	128,234	123,322	98.3%	94.6%
VIC	117,646	114,405	98.5%	95.8%
QLD	71,568	70,714	97.9%	96.7%
WA	34,532	33,143	98.9%	95.0%
SA	35,309	33,574	98.5%	93.7%
TAS	12,410	12,025	98.5%	95.4%
ACT	12,343	12,316	99.8%	99.6%
NT	3,967	3,819	99.6%	95.9%
TOTAL	416,009	403,318	98.4%	95.4%

Source: the NDIS Commission has established a requirement for registered NDIS providers who provide intensive disability support services to report on the vaccination status of workers they employ, or otherwise engage, to deliver NDIS-funded supports and services, and who are required to be vaccinated in accordance with in-force state and territory public health orders. The statistics reflect data reported to the NDIS Commission by registered NDIS providers and should be considered indicative and subject to change

Note: Some registered NDIS providers are yet to report on the vaccination status of their workforce. The NDIS Commission is working with those providers around reporting requirements.

Remaining workers not included include those exempt from vaccination requirements, workers whose vaccination status is not yet verified by the provider (such as workers on leave) and provider reporting anomalies.

Residential aged care vaccination rollout

Residential aged care facilities status

175,388

176,630

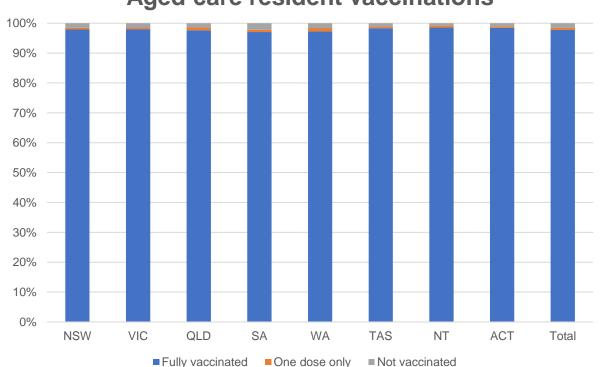
People fully vaccinated

People with at least one dose

Australia's COVID-19
Vaccine Roadmap

Data as at: 14 July 2022 Updated weekly





Aged care worker vaccinations

Jurisdictions	Total workers with at least one dose	Workers fully vaccinated	% Workers with at least one dose	% Workers fully vaccinated
NSW	77,174	77,049	99.9%	99.7%
VIC	70,741	70,739	100.0%	100.0%
QLD	48,729	48,716	100.0%	100.0%
SA	26,657	26,647	100.0%	100.0%
WA	24,860	24,855	100.0%	100.0%
TAS	7,546	7,546	100.0%	100.0%
NT	925	925	100.0%	100.0%
ACT	2,965	2,965	100.0%	100.0%
Total	259,597	259,442	100.0%	99.9%

Source: Residential aged care provider self-reported COVID-19 vaccination information

*Status updates are provided by facilities at least once per week. Reporting is updated Monday to Friday to encompass different facility updates being made on different days.

Data is sourced directly from Aged Care Service Providers and is not drawn or closely aligned with data from AIR due to inconsistencies and potential lags in uploading of records.

Data as at: 18 Jul 2022

Jurisdiction administered

Total vaccine doses administered in State and Territory clinics as at 18 July





21,413,479 total vaccine doses administered

in State and Territory clinics as at 18 July

- + 10,858 recorded in the last 24 hours
- **+ 71,802** recorded in the last 7 days

NSW 5,167,085 (+3,933 daily increase) VIC 6,152,824 (+1,709 daily increase)

QLD 3,871,579 (+809 daily increase)

WA 2,556,580 (+1,816 daily increase)

TAS 635,677 (+425 daily increase)

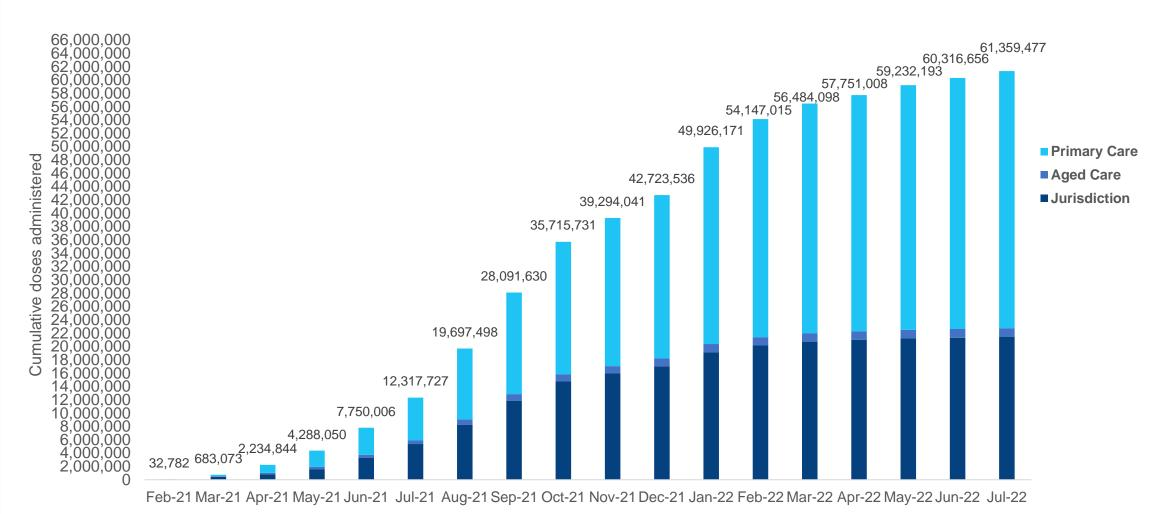
\$A 1,864,964 (+1,326 daily increase) ACT 816,915 (+696 daily increase)

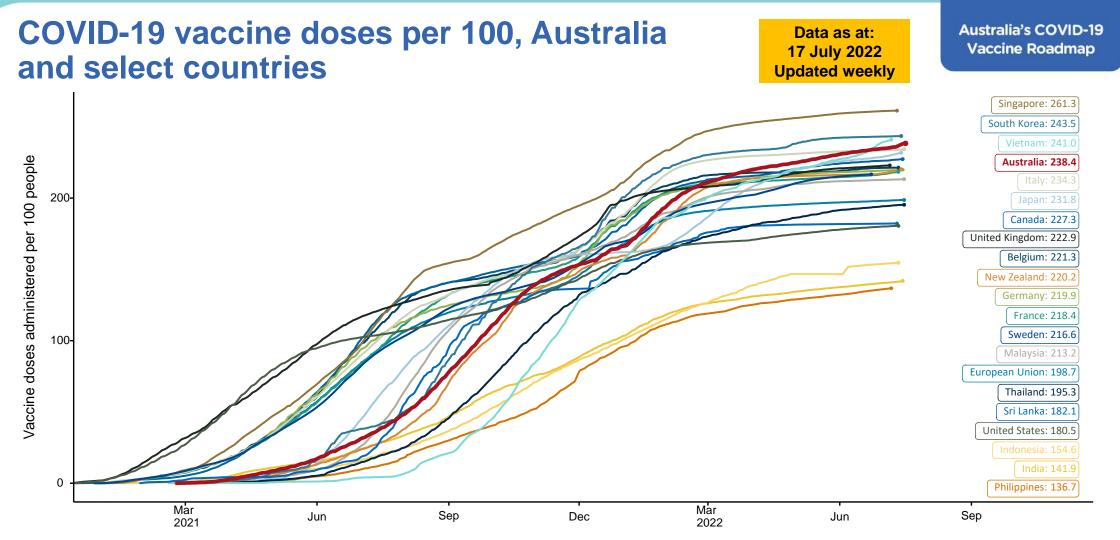
NT 347,855 (+144 daily increase)

^{*}Sourced from the Australian Immunisation Register. Numbers are calculated as difference in daily cumulative reported numbers to allow for historical corrections.

Cumulative doses administered by channel

Data as at: 18 Jul 2022





Note: From 11 January 2022, data for Australia includes all doses administered to people 5 and over. Prior to 11 January, data was for 12 and over. Source: Department of Health (Australia), Our World in Data (international)

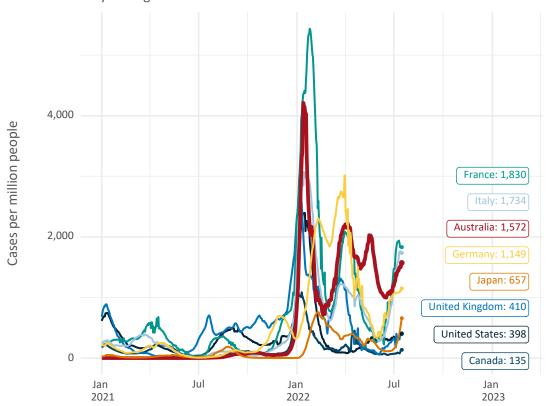
Latest data: 17 July

Australia's COVID-19 Vaccine Roadmap

International data – COVID-19

Data as at: 17 July 2022 Updated weekly

New daily cases per million since 2021, Australia and G7 countries Smoothed - 7 day average



Source: OWID Data downloaded: 18 Jul 2022 09:22

Latest data: 16 Jul 2022

COVID-19 deaths in past 7 days - Australia and select countries

1887

1887

Data downloaded: 18 Jul 2022 09:22
Latest data: 16 Jul 2022