
LDH NURSING HOME FACILITY TOOLKIT





INTRODUCTION

Since the start of COVID-19 in Louisiana, the Louisiana Department of Health has been working closely with nursing home facilities to minimize infection, increase testing and prevent the spread of the virus.

To provide even more intensive support at the individual facility level, the Office of Public Health has devised a Regional Nursing Home Plan focusing on assessment, testing and technical assistance. OPH's Infectious Disease Epidemiology section trained regional staff to conduct Infection Control Assessment Reports (ICAR) in



late March and the regional teams have since conducted telephonic ICAR sessions with nursing homes in all regions. The ICAR provides valuable information, which requires nursing

homes to assess their infection control practices and identify areas for improvement to mitigate the spread of infection within facilities. Regional teams offer ongoing telephonic support as needed and ID Epi conducts daily surveillance of nursing homes.

In April, Regional Medical Directors partnered with LDH EOC to coordinate the receipt and distribution of Personal Protective Equipment (PPE) orders for nursing homes throughout most regions. And, as the plan to provide ongoing targeted support to nursing homes continued to evolve, regions have developed strike teams to conduct or facilitate testing at nursing homes, for both residents and staff, and to provide in-person site assessments and technical assistance. Again in partnership with ID Epi, regional teams have received training and support from the Health-care-associated Infection Control team (HAI).

As part of this larger effort, this Nursing Home Facility Toolkit aims to be a first-stop resource for nursing home facilities that desire to learn more about staffing, PPE and infection control, testing and reporting.

TABLE OF CONTENTS

PPE & Infection Control	
PPE Guidance	.3
Donning and Doffing	.3
Receiving and Requesting PPE	.4
PPE Extended Use and	
Decontamination Guidance	.4
Handwashing	.6
Infection Control & Prevention	.7
Visitation Restrictions	.7
Isolation and Cohorting	
Practices	.7
Resident and Staff Isolation	
Guidance	.8

Units	8
Shared Equipment and Storage.	8
Staffing	
Louisiana Health Work Connect	9
Emergent or Short-Term Needs	10
Relaxed CNA Requirements	10

Guidance for Memory Care

Testing Requirements

Compreh	ensive	Testing	1	11
Reportin	g Requi	rements	 1	11

Direct Service Workers.....10

OUICK RESOURCES

PPE

State Supply Hotline: 225-325-5900

Battelle Critical Care Decontamination System:

Enroll: http://battelle.org/decon
FAQs: http://battelle.org/N95

INFECTION CONTROL

Louisiana Infection Control Inquiries:

http://ldh.la.gov/index.cfm/page/1045

Notify the Department of Health of a COVID-19 Reportable Condition:

https://laredcap.oph.dhh.la.gov/surveys/?s=NYW8TYETNF

24-Hour Line for Louisiana Providers: 1-800-256-2748

STAFFING

Louisiana Health Work Connect: https://healthworkconnect.la.gov

TESTING

Regional Medical Directors:

- Region 1: Dr. Joe Kanter 504-616-1456
- Region 2: Dr. Dawn Marcelle 225-342-6933
- Region 3: Dr. Chip Riggins 985-447-0916 ext. 340
- Region 4: Dr. Tina Stefanski 337-262-5311
- Region 5: Dr. Lacey Cavanaugh 337-475-3203
- Region 6: Dr. David Holcombe 318-487-5262
- Region 7: Dr. Martha Whyte 318-676-7489
- Region 8: Administrator Jeff Toms 318-361-7227
- Region 9: Dr. Gina Lagarde 985-543-4886

PPE & HANDWASHING

PPE Guidance

Use PPE when caring for patients with confirmed or suspected COVID-19. The most commonly used PPE are disposable gloves and face masks, but parts of your facility may also be using face shields and/or goggles and disposable gowns.

Follow your facility's training and procedures. When in doubt, refer to guidance provided by the <u>CDC</u>.

Before caring for patients with confirmed or suspected COVID-19, healthcare personnel must:

- Receive comprehensive training on when and what PPE is necessary, how to don (put on) and doff (take off) PPE, limitations of PPE, and proper care, maintenance and disposal of PPE.
- Demonstrate competency in performing appropriate infection control practices and procedures.

Remember:

- Face masks must be donned correctly and worn at all times while working at the nursing home. Some people can spread the coronavirus that causes COVID-19 without having symptoms. By wearing a face mask you prevent spreading your germs, which protects residents and healthcare personnel. Masks also help to protect you from the germs other healthcare personnel or residents may be carrying.
- PPE must be donned correctly before entering the resident area (e.g., isolation room, unit if cohorting).
- PPE must remain in place and be worn correctly for the duration of work in potentially contaminated areas. PPE should not be adjusted (e.g., adjusting face mask) during resident care.
- PPE must be removed slowly and deliberately in a sequence that prevents self-contamination. A step-by-step process should be developed and used during training and resident care.

Donning and Doffing

More than one donning or doffing method may be acceptable. Training and practice using your healthcare facility's procedures is critical. Following are examples of donning and doffing



a face mask and gloves.

Donning (putting on the gear):

- 1. Identify and gather the proper PPE to don.
- 2. Perform hand hygiene using hand sanitizer.
- 3. Put on face mask. Mask ties should be secured on crown of head (top tie) and base of neck (bottom tie). If mask has loops, hook them appropriately around your ears. If the mask has a nosepiece, it should be fitted to the nose with both hands, not bent or tented. Do not pinch the nosepiece with one hand. Face mask should be extended under chin. Both your mouth and nose should be protected. Do not wear face mask under your chin or store in scrubs pocket between patients.*
- 4. Perform hand hygiene before putting on gloves. Gloves should cover the wrist.
- 5. Healthcare personnel may now enter resident's room.

Doffing (taking off the gear):

- 1. Remove gloves. Ensure glove removal does not cause additional contamination of hands. Gloves can be removed using more than one technique (e.g., glove-in-glove or bird beak).
- 2. Perform hand hygiene.
- 3. Healthcare personnel may now exit patient room.
- 4. Perform hand hygiene.
- 5. See <u>Page 4</u> for guidance on reusing and decontaminating PPE.

Receiving and Requesting PPE

The federal government is providing shipments of PPE directly to nursing homes. For state assistance, call the State Supply Hotline at 225-325-5900 seven days a week from 8 a.m. to 5 p.m. CST.

VIDEO RESOURCES

PPE Lessons

Learn what PPE should be used in long-term care facilities and nursing homes, when and how to use it correctly to help protect yourself and residents from COVID-19.

Demonstration of Donning PPE

This video is intended for healthcare personnel caring for patients with suspected or confirmed COVID-19. It demonstrates one method described in CDC's infection control guidance for putting on PPE in healthcare settings.

Demonstration of Doffing PPE

Intended for healthcare personnel caring for patients with suspected or confirmed COVID-19, this video demonstrates one method described in CDC's infection control guidance for taking off PPE in healthcare settings.

PPE Extended Use and Decontamination Guidance

Optimizing the Supply of PPE and Equipment:

PPE shortages are currently posing a tremendous challenge to the U.S. healthcare system because of the COVID-19 pandemic. Healthcare facilities are having difficulty accessing the needed PPE and are having to identify alternate ways to provide patient care. CDC's optimization strategies for PPE offer options for use when PPE supplies are stressed, running low or absent. Learn more here.

Battelle N95 Decontamination System:

The Battelle Critical Care Decontamination System is available to healthcare providers to facilitate the safe reuse of contaminated N95 masks. Each Battelle system can decontaminate thousands of N95 masks per cycle using vaporized hydrogen peroxide effective against both viral and bacterial agents. Each mask can be reused up to 20 times via the Battelle system.



Non-N95 masks (KN95, surgical or other types) or masks that are soiled with makeup, blood or bodily fluids may be discarded.

Battelle's collection process ensures each facility receives its own masks back after decontamination. This process system is detailed upon enrollment with Battelle, but it works like this:

- · All masks must be labeled with a 3-digit facility-specific code (received upon enrollment). Magic marker can be used.
- Your facility will designate a bagged container for mask disposal (no other PPE should be discarded in it).
- Once filled, sealed and double-bagged, the masks will be sent in a shipping box labeled with the 3-digit code and a biohazard sticker.
- The box will be shipped to the Battelle system's location, where the masks will be disinfected and returned within 5-7 days.

Learn more about the Battelle system here.



What happens when you sign up with the Battelle Critical Care **Decontamination** System? Here is a step-by-step look at how to send vour N95 masks off for decontamination.

Sign up with Battelle

- Visit <u>battelle.org/decon</u> to fill out the enrollment
- · Battelle emails enrollee links to the enrollment contract, instructions, and the Battelle POC

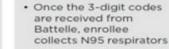
battelle.org/decon

and contacts Battelle POC to receive their facility

· Enrollee signs contract 3-digit codes for each

Contact Us to

Get Your Code



· Once the 3-digit codes are received from

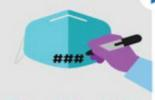
Respirators

Properly Label

· N95 respirators must be unsoiled (free of blood, mucus, make-up, lip balm, etc.) and labeled with a permanent marker









Collect & Bag All **N95 Respirators**

- · Enrollee collects all N95 respirators into a single plastic bag
- · Once the plastic bag is filled, tie off the bag and put it into another plastic bag

Properly **Package**

- · Clean the outside bag with disinfectant
- · Shipping box must be labeled with the 3-digit code and a biohazard sticker

Ship to **CCDS Site**

- · Enrollee contacts their chosen logistics provider to coordinate pick-up and delivery of their N95 respirators
- · Enrollee can either use a logistics provider of their choice or Battelle's preferred logistics provider

Decontaminated & Returned

- · Your shipments are barcoded to ensure chain of custody
- · Your N95 respirators are processed and then verified to ensure they are free of decontaminant
- Your decontaminated N95 respirators are returned to your facility









Potential cost savings of using the **Battelle** system:

(*based on 85% mask return rate)

	Small Healthcare Facility	Medium Healthcare Facility	Large Healthcare Facility
N95 Weekly Burn Rate	250	500	1,500
Potential Monthly Cost Savings*	\$3,250	\$6,500	\$19,500

Handwashing: Protect Yourself and Others Against Infections



WET HANDS



APPLY SOAP



RUB HANDS PALM TO PALM



LATHER THE BACKS **OF YOUR HANDS**



SCRUB BETWEEN YOUR FINGERS



RUB THE BACKS OF FINGERS ON THE OPPOSING PALMS



CLEAN THUMBS



WASH FINGERNAILS AND FINGERTIPS



RINSE HANDS



DRY WITH A SINGLE USE TOWEL



USE THE TOWEL TO TURN OFF THE FAUCET



YOUR HANDS ARE CLEAN

APPLICATION OF HAND SANITIZER





APPLY THE PRODUCT ON THE PALM OF ONE HAND



RUB HANDS TOGETHER



COVER ALL SURFACES UNTIL HANDS FEEL DRY (20 SEC)



VIDEO RESOURCES

CDC Clean Hands /

JHU WHO Hand Washing Technique

INFECTION CONTROL & PREVENTION

CDC and **LDH** Guidance

This guidance is intended to assist nursing homes and public health authorities with response and cohorting decisions in nursing homes. This guidance supplements but does not replace recommendations included in the Interim Additional Guidance for Infection Prevention and Control for Patients with Suspected or Confirmed COVID-19 in Nursing Homes.

All facilities should adhere to current CDC infection prevention and control recommendations, including universal source control measures; visitor restrictions; screening of residents and healthcare personnel (HCP); and promptly notifying the Louisiana Department of Health about any of the following:

- Resident or HCP with suspected or confirmed COVID-19,
- Resident with severe respiratory infection resulting in hospitalization or death, or
- $\bullet \ge 3$ residents or HCP with new-onset respiratory symptoms within 72 hours of each other.

These situations should prompt further investigation and testing for SARS-CoV-2, the virus that causes COVID-19.

Find a contact for infection control inquiries in your region here, or call the 24-hour line for Louisiana healthcare providers at **1-800-256-2748**. COVID-19 quick resources from the Louisiana Department of Health are available here.

Visitation Restrictions

The Louisiana Department of Health is committed to taking critical steps to ensure residents and clients in nursing facilities are protected from communicable diseases, including the coronavirus that causes COVID-19. For this reason, the State Health Officer has mandated and directed that all nursing facilities licensed in Louisiana restrict all visitors. Read the full memo here. As of May 15, 2020 this order hasbeen extended indefinitely.

Isolation and Cohorting Practices

Isolation:

Residents suspected or confirmed with COVID-19 should be isolated immediately. If isolation involves patient transport through the facility, a mask should be placed on the resident prior to resident movement. Isolation strategies include placing the patients in a separate area.

Ideally, isolation occurs in a private, well-ventilated room with a door that can be closed. Private bathrooms should be

► VIDEO RESOURCES

Closely Monitor Residents for COVID-19

Learn the importance of recognizing new or worsening infections quickly in nursing homes. The earlier sick residents can be identified, the faster COVID-19 can be prevented from spreading throughout the building. Monitoring sick residents can help catch serious illness early.

Keep COVID-19 Out!

Learn what staff, vendors and consultants should do to protect residents and keep COVID-19 out of your building. Understand the importance of wearing face masks, using them in the right way, checking for symptoms daily and staying out of the building when sick.

Sparkling Surfaces

Keep nursing home residents healthy by knowing how and when to clean and disinfect environmental and equipment surfaces. These surfaces create an opportunity for viruses and bacteria to survive. Proper cleaning and disinfection are important ways to keep surface pathogen levels low and prevent infections from spreading to other residents.

used when possible. For shared rooms where there are no other isolation options, a physical barrier, such as a privacy curtain, should be used while finding alternative isolation solutions.

To maintain a robust isolation response, facilities should maintain a dedicated isolation space to cohort confirmed COVID-19 cases.

Cohorting:

For nursing home management companies that have the capacity, it is encourage that a nursing home facility is identified for the management of all COVID-19 nursing home cases in the region. However, where this is not possible, facilities may instead cohort residents.

Establish a designated unit for residents with confirmed COVID-19, which ideally should be physically separated from other facility residents and units. Examples included a dedicated floor, wing or cluster of rooms, depending on facility capacity. Designated areas allow for the residents to isolate as a cohort.

Benefits of cohorting include increasing isolation capacity, minimizing staffing needs and reducing PPE burn rates. Dedicated healthcare providers are assigned to the COVID-19 units.

Resident and Staff Isolation Guidance

The following isolation strategies should be implemented:

- Residents and staff should be monitored daily for signs of respiratory illness. Residents who become symptomatic should be isolated immediately and tested for COVID-19. Staff who become symptomatic should don PPE and leave the facility to isolate at home while waiting for test results.
- Staff who work across multiple facilities should be designated to a single nursing home facility. Where possible, health-care staff should continue to work on their unit or wing. If possible, healthcare staff working in dedicated COVID-19 areas should not work in areas where presumed COVID-19 negative patients are placed.
- Follow LDH guidance on recovering residents and returnto-work policies. There are test-based, symptom-based and time-based strategies for end of isolation and return to work. CDC's guidance does not indicate a preference for test-based over symptom or time-based. However, Louisiana's guidance is more stringent (for congregate settings only) in the following ways:
- 1. In Louisiana, the test-based strategy is preferred for residents of congregate settings. No preference for the test-based strategy is indicated for staff at these facilities.
- 2. For both the symptom and time-based strategies, Louisiana has extended the recommended time since onset of symptoms and first positive test, respectively, from 10 to 14 days.

Please see below for detailed guidance for each strategy:

Test-based strategy:

- Resolution of fever without the use of fever-reducing medications, and
- Improvement in respiratory symptoms (e.g., cough, shortness of breath), and
- Negative results of an FDA Emergency Use Authorized COVID-19 molecular assay for detection of SARS-CoV-2 RNA from at least two consecutive respiratory specimens collected ≥24 hours apart (total of two negative specimens).

Symptom-based strategy:

- At least 3 days (72 hours) have passed since recovery defined as resolution of fever without the use of fever-reducing medications, and
- Improvement in respiratory symptoms (e.g., cough, shortness of breath), and

• At least 14 days have passed since symptoms first appeared.

Time-based strategy:

• At least 14 days have passed since the date of the individual's first positive COVID-19 diagnostic test, assuming they have not subsequently developed symptoms since their positive test. If they develop symptoms, then the test-based strategy or symptom-based should be used.

Guidance for Memory Care Units

Infection prevention strategies to prevent the spread of COVID-19 are especially challenging to implement in dedicated memory care units where numerous residents with cognitive impairment reside together. Healthcare personnel working in memory care units should follow the infection prevention and control recommendations for those specific settings. When residents on a memory care unit are suspected or confirmed to have COVID-19:

- Implement universal use of eye protection and N95 or other respirators (or face masks if respirators are not available) for all personnel when on the unit to address potential encounters with wandering residents who might have COVID-19.
- Consider potential risks and benefits of moving residents out of the memory care unit to a designated COVID-19 care unit.
- Facilities may determine that it is safer to maintain care of residents with COVID-19 on the memory unit with dedicated personnel.
- Consider that by the time a COVID-19 case has been identified, other residents and personnel on the unit may have already been exposed or infected. Therefore, additional testing may be needed.

Shared Equipment and Storage

- Non-invasive, shared equipment and storage spaces should be disinfected between each use, after any bodily fluid or visible contaminants are splashed on the equipment, and at regular pre-defined intervals.
- Ensure that hands are washed and clean PPE is donned before the disinfection process begins.
- Ensure that the storage space remains clean before and after returning the equipment.



STAFFING



Sign up for Louisiana Health Work Connect to receive lists of candidates looking for work — all you need to do is complete a few simple steps

1 2 3

Enroll your facility by completing the registration form at https://airtable.com/shr2K9CGevKIAjE8X. LDH will verify your registration upon submission.

Once approved, you will receive an email from louisiana.healthworkconnect@usdigitalresponse.org or an la.gov email address with more information on how to submit your staffing needs.

LDH then provides a daily list of matched candidates looking for work in your region. If there is a candidate you would like to bring on, you can reach out and initiate the normal certification checks, interviews and hiring processes.

Health Work Connect is an effort to streamline and accelerate the recruitment process in response to Louisiana's healthcare needs. Because we can only match the available talent supply with demand, the program is best used to fill ongoing or medium-term needs rather than emergent demands.

facilities based on skill-sets and

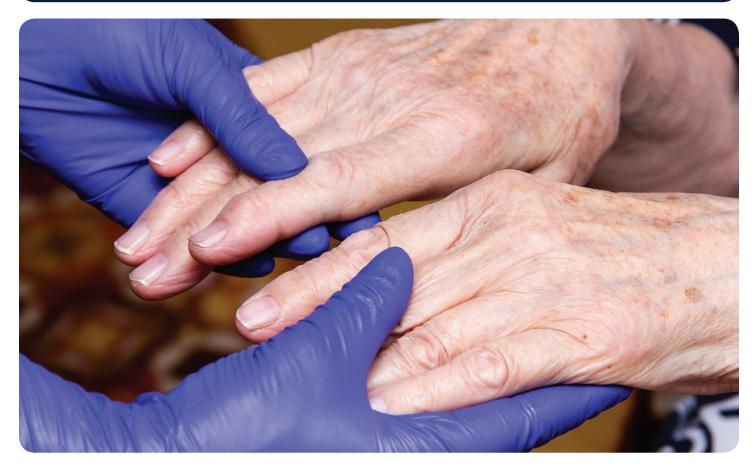
individual preferences.

For questions or suggestions of ways this program can better meet your needs, please contact the Health Work Connect team at Healthwork.Connect@la.gov.



For more information about the Louisiana Health Work Connect initiative, please visit healthworkconnect.la.gov

STAFFING



EMERGENT OR SHORT-TERM NEEDS

Should a facility have emergent questions or concerns, it should contact its Regional Nursing Home Strike Team.

RELAXED CNA REQUIREMENTS

Under a proclamation by Governor John Bel Edwards, the Louisiana Department of Health's Health Standards Section (HSS) has allowed certified nursing assistants/students (CNAs) to work in nursing homes for up to four months with supervision before being tested.

HSS has also allowed CNA students to finish their curriculums virtually in order to get them into the workforce at nursing homes. Additionally, HSS sent an approved test for both written and skills competency to certain schools that were able to accommodate the testing, so that all testing could be completed within the four months that the CNA students were able to work in the nursing homes. This enabled the CNA students to receive proper certification and placement on the State Registry.

Community colleges will begin summer sessions virtually for

the Nurse Assistant Training Program (NATP) as they are able to arrange the on-site contracts with nursing so students may obtain the required clinical training.

HSS will provide the appropriate testing materials to these facilities at the completion of the program. The program must currently be enrolled with HSS as a certified program and follow the established guidelines. This arrangement is for the summer 2020 session only.

DIRECT SERVICE WORKERS

HHS has allowed the use of direct service workers (DSWs) in nursing homes.

DSWs are usually not allowed in nursing homes unless they are a certified nursing assistant as well, but received permission to work provided:

- The DSW took the online training and tests, and
- The nursing home determined the DSW's competency to perform the direct care tasks he/she was performing, and
- The DSW performed direct care tasks with supervision.

TESTING RECOMMENDATIONS

COMPREHENSIVE TESTING

LDH issued formal guidance on May 8, 2020 encouraging comprehensive testing of residents and staff in congregate settings, including nursing homes. Read the full HAN here.

Testing resources are being allocated to each region to ensure access to sufficient collection kits and lab capacity to test nursing residents and staff. Should a facility have questions or concerns, it should contact its Regional Medical Director.



REPORTING REQUIREMENTS

Nursing homes are required to <u>report positive COVID-19 cases</u> to the Department of Health. The Department is working with each individual facility to increase testing of residents with and without symptoms, to minimize infection and to prevent the spread of COVID-19.

The greatest risk for nursing homes is COVID-19 spreading within facilities and among vulnerable residents. A nursing home with residents who have tested positive for the illness is not a threat to the general public.

The Department is <u>following</u> recent <u>CMS requirements</u> to make certain data available publicly, including to residents, their representatives, and families of those residing in nursing facilities. Weekly reports are available <u>here</u>.

OFFICE OF PUBLIC HEALTH'S REGIONAL MEDICAL DIRECTORS



Region 1 Dr. Joe Kanter 504-616-1456

Region 2 Dr. Dawn Marcelle 225-328-8832

Region 3 Dr. Chip Riggins 985-447-0916 ext. 340

Region 4 Dr. Tina Stefanski 337-262-5311

Region 5 Dr. Lacey Cavanaugh 337-475-320 Region 6 Dr. David Holcombe

318-487-5262

Region 7 Dr. Martha Whyte 318-676-7489*

Region 8 Regional Administrator Jeff Toms 318-361-7227

Region 9 Dr. Gina Lagarde 985-543-4886

*to be confirmed



Are you looking for more information on testing for COVID-19 in nursing homes? Refer to this guidance from CDC

